## SCHOOL CLUB MANUAL

Guide to starting an animal club





## TABLE OF CONTENTS


Introduction	1
tart a Club	2
ssues and Topics	
Pets	4
Farm Animals	5
Wildlife	6
ips Sheets	
Research Tips	7
Types of Projects	8
Display Tips	9
Poster Tips	10
Petition Tips	11
Letter Writing Tips	12
Fundraising Tips	13
Skits and Video Tips	14
Buttons	16
lission accomplished	17
egister your club	18
Photo Permission Form	19

# BECOME CHAMPIONS FOR ANIMALS!

One voice is strong, but many voices are stronger. You might think, "We're just kids, what can we do?" But more and more young people are speaking up for what they believe in – and what's right – and the world is listening.

Students, join your voices together to speak up for animals. Start an animal club at YOUR school. Make friends, have fun, learn about issues facing animals and work together to help them. Become leaders – and create real change.

Ready to begin building your school's team of heroes for animals? We've got the step-by-step instructions and inspiration you need to get your club from just an idea to a strong force for good in the world.



## START A CLUB

You know that you love animals, and that you want to help them any way that you can. But what's the best way to do that?

One of the most impactful things you can do is start a school animal club. Why? Because real change happens when people join and work together for a cause - like saving and protecting animals!

Here's your guide to starting your animal club:



Get a group together. Talk to friends and classmates, put up posters to recruit people or make a post on your Instagram account.



Find an advisor (a trusted teacher, parent or staff member who likes animals). Pitch a few ideas to them!

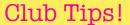


Register your club at <a href="mailto:spca.bc.ca/kids">spca.bc.ca/kids</a>
You'll receive an official BC SPCA School Club welcome package.





Write a fun and inclusive agenda for your first meeting so that everyone has a chance to contribute!



KINDNESS IS KEY Make sure your club is as kind and inclusive as possible to other kids. Kindness to animals starts with kindness to people!

**BE ORGANIZED** Planning meetings, events and projects ahead of time will make things run more smoothly.



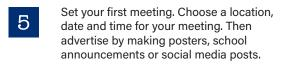
### Club Tips!

KEEP A LIST Collect the contact info of club members, and what topics they are interested in and skills they have. (such as art, homeless pets, or conservation!)

create A LOGO Design a cool picture or symbol with your club name. This way people will recognize your club as soon as they see the logo!




Students from St. Patrick's school wrote up a declaration of animal rights and asked classmates to sign it to show their commitment to improving the lives of animals.







At the meeting, discuss a club name and share your ideas for possible projects and events. Make sure everyone gets to contribute their ideas!



They also created a bulletin board displaying posters about different animal topics and stories about animals.

Get started! Decide on a first project.

Make sure everyone has a job to do. Plan
to meet again to see how the project
is going, and set a deadline to
complete your project.



Get recognized! Take photos and send us a completed MISSION ACCOMPLISHED form (pg 17). We may use the photo in one of our publications such as *Bark!* or *Meow!* magazine.

For more info and ideas on starting a BC SPCA School Club go to <a href="mailto:spca.bc.ca/kids">spca.bc.ca/kids</a>



## IMPORTANT ISSUES FACING ANIMALS

### Get Informed!

There are many issues facing animals in B.C. When you find a topic that interests you, get accurate information. You can start learning about your chosen issue at <a href="mailto:speaker.spe

Help shelter animals get adopted

overpopulation

Pet

Pet identification



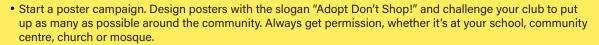
Animal cruelty

Adopt from shelters instead of buying from pet stores

Dogs left in hot cars in the summer



## Awesome ideas for helping pets



• Call your local shelter and ask them what kinds of supplies they currently need. Then, hold a drive to collect those items for donation!

 Hold a monthly book club where you read books about pets. Ask your librarian to create a display of animal stories during the month of May (it's Be Kind to Animals Month!). Farming's effects on the environment

Five Freedoms for farm animals



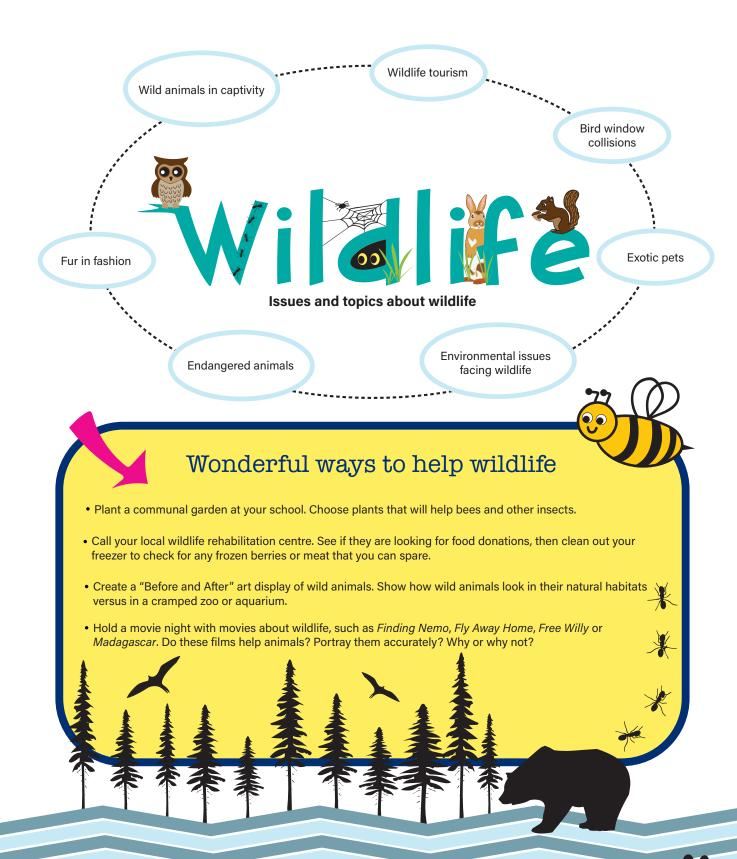
Issues and topics about farm animals

Why supporting SPCA Certified or Certified Organic foods helps farm animals

## Fantastic ideas for helping farm animals

- Host a milk taste test at school! Discuss how milk alternatives can help dairy cows.
- Hold a vegetarian pizza party or a veggie burger BBQ at your school to inspire your friends to have Meatless Mondays.
- Write a short story from a farm animal's perspective to show how they might feel in certain situations. Read it aloud during your English class.







## TIP SHEET

### Research Tips

No matter what topic you choose, you'll need to have accurate information to make your message as powerful as possible. Check out our tips to make sure you have the necessary info to teach people about animals.

#### **BE OPEN-MINDED**

You may already have some ideas about your chosen topic, but it's important to be open to learning whichever direction that takes you! Don't force your sources to match your initial belief, or ignore facts that tell you otherwise. Your research may teach you something you didn't expect. You may even change your mind about something!



### **PICK GOOD SOURCES**

**ASK EXPERTS FOR HELP** 

If you are new to researching, ask a reliable expert. Many teachers, animal researchers, librarians and veterinarians can give great advice.

Ask your librarian or trusted expert how to find a good source. Do different sources contradict each other? Ask a librarian why this might be or how to tell who is correct.

Gather information from multiple sources, rather than just one. This will give you a more informed and well-rounded opinion.

Check your source's publication date. Is there a more up-to-date version?

Never stop reading! Learning is an ongoing process.



#### WRITE EVERYTHING DOWN

Keep track of your sources so that people know where you got your information. Ask your librarian if you need any help!



## Types of Projects

Everyone has different talents and interests. Here's a sample of the kinds of projects you may want to choose:



### **AWESOME ART**

Inspire others to action through artwork.

For example: Displays, short stories, posters, crafts, paintings, homemade cards



### **EXCELLENT EVENTS**

Plan an event and use it as an opportunity to talk about animal issues.

For example: Movie nights, pizza parties, school dances, book clubs







Students from Upper Lynn Elementary made thank you cards for the BC SPCA to give to supporters.



### **FABULOUS FUNDRAISERS**

Support compassionate animal welfare organizations by raising funds for them.

For example: Bake sales, car washes, lemonade stands, flea markets



### GO ALL THE WAY TO THE TOP

Start a campaign to convince people in power (like companies or governments) to take a stand for animals.

For example: Letter-writing campaigns, presentations, petitions



### **BE A SHELTER HERO**

Make or collect items your local shelter needs. Call them first to see what they need most.



By making no-sew cat beds, grade 4/5 students at Glenwood Elementary made cats at the shelter a little more comfortable while waiting to find their forever homes.





### Display Tips

Sometimes when you want to teach others something, a display can be helpful to illustrate your point. Check out our tips below for making a knockout display.



Use colours and large text.

Cover the table with a cloth or a banner.

Important words like the title should be LARGE to stand out.

## Exotic Animals

Should they be pets?

SIMPLE IS BETTER

Use easy-to-read fonts. Go for minimal text. Get your point across in the title and subtitle and subsections. Have more detailed information in a handout.

Make sure your text is neat and readable.

Use a backdrop in a solid colour that looks good with the colour of your text. Hint: darker texts usually look better against a light

What is an exotic animal?

An exotic is an animal that is wild in another country.

Can you provide what they need to be happy and healthy?

- Appropriate food
- Suitable companions
- Climate
- LIFESPANHabitat / space

How do they become pets?

- Wild-caught
- Captive-bred

Other concerns

- Knowledgeable local vets?Difficult to rehome?
- Cannot be released into our wild spaces



Include clear and large images.

Frame your photos. Paste them on a larger piece of paper in a contrasting colour.

Make your display light and portable so that you can bring it to different events like science fairs, parent days or school festivals.

LOCATION LOCATION

Find a spot to set up your display where many people will pass by.

#### **MAKE IT FUN**

background.

Include something interactive like a quiz, PowerPoint presentation or scheduled demonstration.

### **HANDOUTS**

Create attractive handouts. Add facts and details people can take home with them.



## Poster Tips

Learn how to design a standout poster! Display in public locations to reach a bigger audience. Always ask for permission before you put up your poster.

#### **LAYOUT**

Eyes usually focus first at the center of a poster, and will move left to right, and top to bottom.

## Help local animals in need

by recycling your bottles & cans

## SIZE AND STYLE OF TEXT

Make sure your text is legible and readable.

Important words like the title should be LARGE to stand out.



### **IMAGES**

Include clear and large images.

The background should not be too busy, as it may clash with the images.

It's easy! Simply ask to donate your coins to the BC SPCA West Vancouver Branch when you recycle your bottles and cans at:

North Vancouver Bottle & Return-It Depot 310 Brooksbank Ave, North Vancouver, V7J 2C1

Lonsdale Bottle Depot 142A 3rd St W, North Vancouver, V7M 1E8

North Shore Bottle Depots Ltd. 235 Donaghy Ave, North Vancouver, V7P 2L6

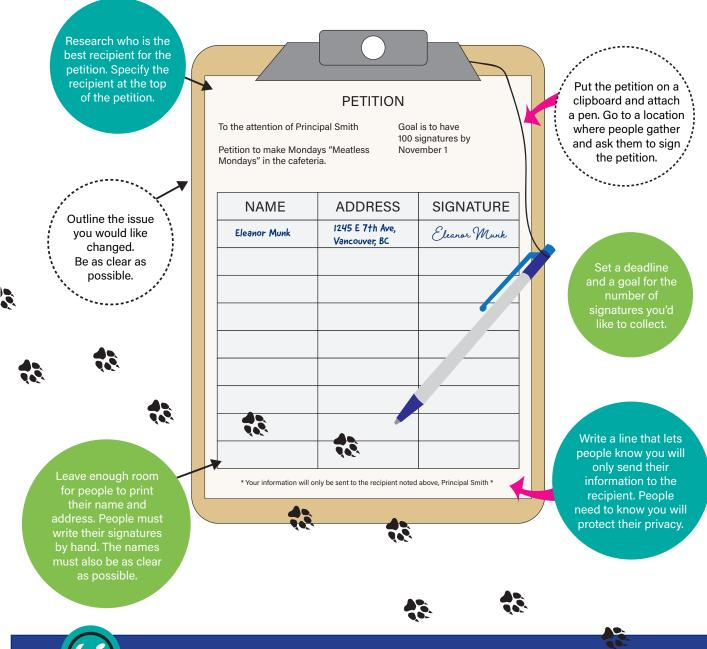






### Petition Tips

A petition is a formal written request to someone in an authority position. For example, Principal Smith. A great way to grab their attention is with lots of support! A large number of signatures on a petition proves that many people care about the issue. Follow these steps to create a great petition.







### Letter-writing Tips

Writing a letter to a company or person in government can grab their attention. Use this as an opportunity to write a passionate plea for making changes to animal issues. Check out this sample letter to an elected official.

Include the name of the organization, the contact's name and their position, and full mailing address.

Use proper titles and last names. Don't address someone by their first name unless you actually know them.

#### **BE BRIEF**

Even if you're the best writer in the world, people are more likely to read a letter if it is short and sweet!

Be factual. Use numbers and other facts to support your argument.

Don't provide claims you can't back-up with evidence.

Be passionate. Make sure people know that you care, and include personal details if you can to explain *why*. July 1st, 2019

Hon. Melanie Mark Room 133 Parliament Buildings Victoria, B.C V8V 1X4

Dear Hon. Melanie Mark,

Please stop B.C's wolf cull to end the killing of B.C wolves. Killing wolves will not save our caribou. Their numbers have declined due to environmental factors and not wolf attacks. Causing wolves harm and suffering because they are carnivores, does not address the issue. Wolves can't help being carnivores, so it is also cruel and unethical.

As a wolf and wildlife lover, I feel very strongly about this issue. These animals are beautiful and deserve freedom from cruelty. Please do what you can to end the wolf cull.

Thank you for your help.

Sincerely,

Eleanor Munk

Eleanor Munk 1245 E 7th Ave Vancouver, B.C V5T 1R1



#### **BE SPECIFIC**

Do you know the name of a certain Bill you are supporting? An article that you disagree with? Make sure that the recipient knows exactly what you are talking about.

## LETTER RECIPIENT

Research who is the best recipient of your letter. Ask a parent or teacher for help if you are not sure.

### **WRITING STYLE**

Start strong! Your first sentence should make it clear what your letter will be about.

Kindness counts. Even if the recipient disagrees with you, they are more likely to respond or change their mind if you are polite.

Don't get discouraged. Officials and companies can sometimes be very busy, so they might not write back. This doesn't mean that your message didn't strike a chord with them!





### Fundraising Tips

Raising funds help animals in many ways. Money is used to conduct cruelty investigations, give shelter and care to animals until they are adopted, and provide medical treatment to sick and injured animals.

Students from École Phoenix Middle School, made crafts and sold them at a Holiday craft fair and donated the money to the BC SPCA.





#### **SET A GOAL**

How much money do you want to raise? It can be helpful to research how much something costs (e.g. \$130 to spay a cat).

Make sure your goal is realistic. Raising a million dollars selling Popsicles, is unlikely!

Don't get discouraged if you don't reach the exact goal that you set. Every little bit counts!

Look at ways other people have raised funds. Brainstorm different ways to raise money.

#### **SET A DATE**

Pick a date that doesn't conflict with another event that may take attention away from yours.

Set a timeline, stay on schedule and have regular meetings before the event. Make sure everyone is on track and all jobs are complete.

Saturday 21

Bake Sale!

### **CREATE A BUDGET**

Is there a cost to putting on your event? If so, how much and how will you get the money? Make sure the money you will make will be more than your costs.

Talk to others who have done similar events to see if you are missing anything in your budget.

### **ADVERTISING**

Create posters, make school announcements or post on social media. Place ads in the community events section of your local newspaper. Ask if you can put an ad in the newsletter of any clubs or organizations to which you belong.

Tell everyone you know!

Create an email invitation and ask everyone on your email list to pass it on to their friends.

If you are fundraising for a particular organization e.g. the BC SPCA, let them know. They may put up a poster about your event and let people know about it as well.



reach your target?

Make a list of materials you'll need.

book the location early.

each item.

Pick a date and location. Get Permission and

Make a checklist of things to buy, make or

do. Determine who needs to get or complete

Bake Sale

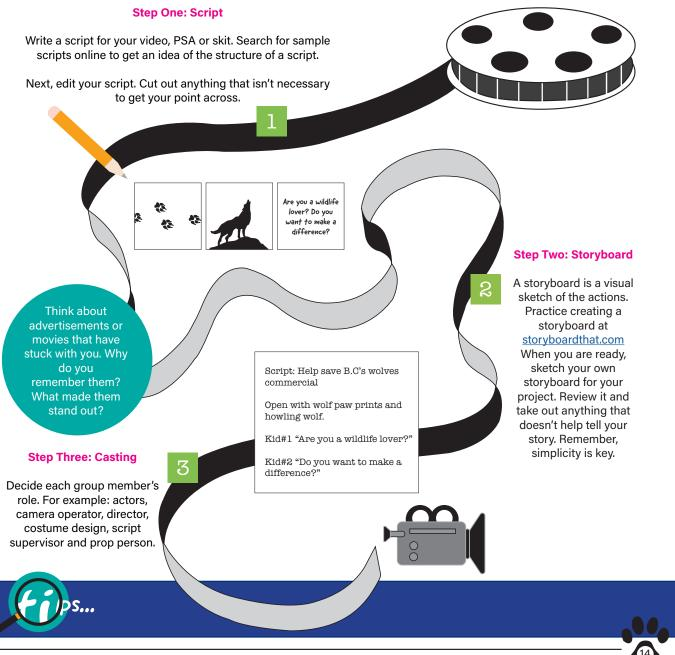


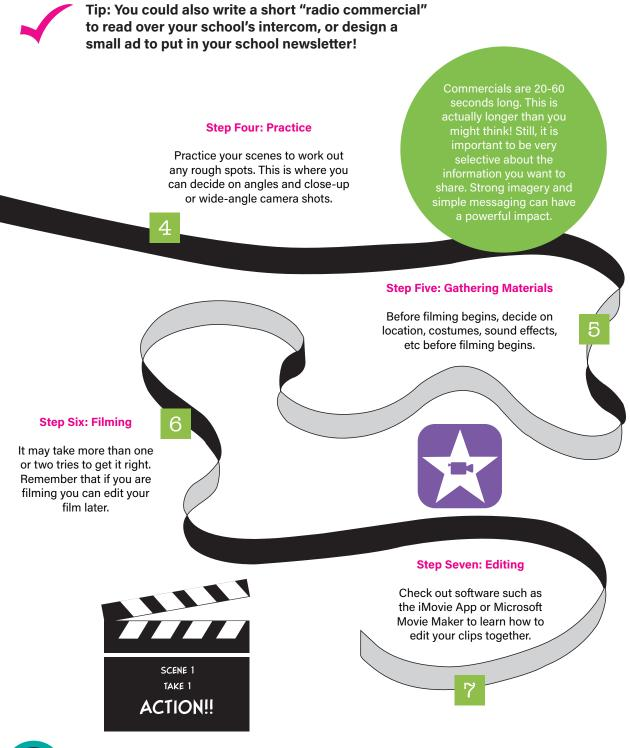
BC SPCA School Club Manual

### Skit and Video Tips

Creating a skit or video to show in class or at an assembly

People often learn better when something is entertaining so, why not create a skit, public service announcement (PSA) or a short movie about an animal topic? Enlist your friends, siblings and classmates as actors, costume designers and scriptwriters. Skits can be performed at school or other public places. Videos are great for sharing with your friends on social media. Creating skits is similar to creating a video. Use the information in steps 1-3 and then practice, gather your costumes and props and do a dress rehearsal.









## BUTTONS

Earn buttons for every project you do.

Send in a project description along with photos and the number of club members that took part. We will send up to 30 buttons/project.

#### **LEVEL ONE**

For each project, your club will receive two buttons.

- One for the type of animal (wild, farm or companion) that your project was about.
- One for the type of project (video, petition, display, poster, fundraiser or letter writing campaign). For example, if you do a display on cage free eggs, you will get a farm animal button and a display button.



#### **LEVEL TWO**

If you do three <u>different types of projects</u> (poster, display, petition, video, fundraiser or letter writing campaign), you will receive an official BC SPCA School Club banner.

For each project you must include:

- photos of the project
- project description
- number of members working on each project
- school name and address
- date of project



## MISSION ACCOMPLISHED CERTIFICATES

School/Club Name:	-
Address:	-
Contact phone number:	-
Contact email:	-
Date of project completion:	-
Project Description (include details of location, audience, etc. if app	
Type of animal you focused on: Companion (pet)	Wild Animals Farm Animals
Photos: Attach photos of your project to your email. High resolution photos page 19) for all people pictured in the photo if you want it to be used	
Number of people that worked on the project:	

## REGISTER YOUR CLUB

School:	Address:	
Phone Number:		
Club Name:		
Club Advisor:	*Club Advisor Email:	
Number of Club members:		
*Club Advisors will be signed up for e-Teacher, our educators newsletter, which includes a monthly school club tip.		

## PHOTO PERMISSION FORM



### **PHOTO PERMISSION FORM**

By checking here, I give the BC SPCA permission to use photos of my child, for use in BC SPCA publications (such as Bark! magazine, AnimalSense magazine, promotional brochures, e-newsletters, website, Facebook, etc.). By my signature, I acknowledge that I am of full age and have read this release and have voluntarily accepted it.			
DATED at	, British Columbia, on		
Guardian Signature:			
Please Print Name:			